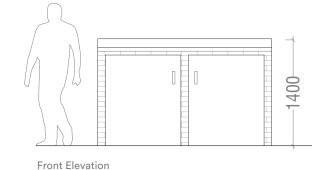
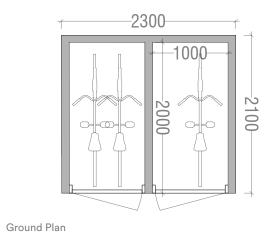
Bicycle Store Type C



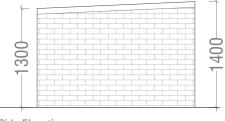
Selected brick finish -1400-

Rear Elevation



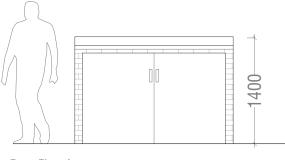
-1300-

Section

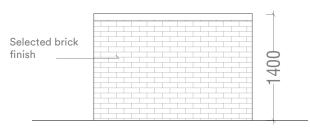


Side Elevation

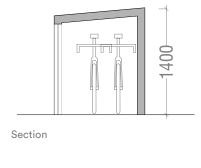




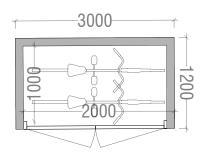
Front Elevation



Rear Elevation



-1400 -1300-Side Elevation



Ground Plan